Volume 7, Issue 4 July-Aug 2022, pp: 927-933 www.ijprajournal.com ISSN: 2456-4494

# Optimization of Health Beverage Prepared from Sugarcane Juice Blended with Spinach and Lime Juice

Akansha kumari, Shanker Suwan Singh

Submitted: 15-07-2022 Accepted: 30-07-2022

#### **ABSTRACT**

Maintance of optimal nutrition and positive health of population through assured nutrient in take continues to be a national priority for nation to be healthy strong and productive. The nutritional status of its people must be good in the millennium we are placing the upward trained in nutritional and health awareness which are increased the consumer demand for functional food. The present study was carried out to prepare health beverage by using Sugarcane Juice Blending with Spinach and Lime Juice with the objective to assess the sensory acceptability of the product and chemical properties four beverage formulations were prepared by blending of Sugarcane juice, Spinach juice, and lime juice in ratio: (100:00:00)% (v/v); (70:25:5)% (v/v); (60:30:10)% (v/v) and (50:35:15)% (v/v)and they were marked as  $T\sigma$ , T1, T2, and T3 respectively. Each treatment was replicated five times. Sensory evaluation of the product was carried out under the criteria of 9 point Hedonic scale. The data obtained during the study was analysed statistically using variance and critical difference techniques. All the control and experimental treatments were also analysed chemically using AOAC procedure. On the basis of analysis, it was concluded that T2 (60% sugarcane juice, 30% spinach juice and 10% lime juice) was found to be best among the four treatments in case of organoleptically, chemically and microbiologically point of view.

**Keywords:** Health Beverage, Sugarcane juice, Spinach juice, Lime juice, Physcio-chemical.

#### I. INTRODUCTION

The fruits and vegetable based nutritious beverage are popular in good demand in urban areas for the preparation of ready to serve (RTS) beverages. During the off seasons, the pulp or juice of these can be preserved for preparing RTS beverages. Fruit juices processed under hygienic condition could play important role in enhancing consumer's health. Apart from nutritional quality improvement, beverage can be improved in its sensory and flavor characteristics according to their

raw materials. (Akin et al., 2004).

100% fruit juices are a smart addition to any well balanced diet, providing vitamins and minerals like folate, potassium, vitamin C. Fruit juices is also a convenient way for adult children to help reach the recommend of daily serving of fruit and vegetables. Juice is a liquid that is naturally contained in fruit and vegetables.

The largest fruit juice consumers are New Zealand (nearly a cup, or 8 ounces, each day) and Colombia (more than three quarters of a cup each day). Fruit juice consumption on average increases with country income level. (Stephen et al.,2015). Fruits juices and its juices constitute one of the most important foods for human beings. Their regular consumption maintains health and make up for the losses in the human diet.

The blending of different fruits juices increases the nutritional profile and the viability of the product (Okworiet al., 2017).

**SUGARCANE** - is a tropical, perennial grass of the genus Saccharumthat forms lateral shoots at the base to produce multiple stems, typically three to four meters high and about five cm in diameter. The stems grow into cane stalk, which when mature constitutes approximately 75% of the entire plant. Sugarcane juice is the juice extracted from pressed sugarcane. It is consumed as a beverage in many places. Thus it helps in fighting various types of cancer such as prostate and breast cancer and it is proven remedy for Jaundice, helps to maintain a good digestive system. It is the best choice to rehydrate the body and regain lost sugar levels.

**SPINACH** - (Spinaciaoleracea) is a leafy green flowering plant native to central and western Asia. Its leaves are common edible vegetables consumed either fresh or after storage using preservation techniques by canning, freezing, or dehydration. The nutritional food value of spinach and other green leafy vegetables is greater than the nutritional food value of almost any other food.

Spinach is also great for helps to stay healthy. While the nutritional food value of spinach is extremely high. Spinach can help to build stronger bones, improve the cardiovascular system within



Volume 7, Issue 4 July-Aug 2022, pp: 927-933 www.ijprajournal.com ISSN: 2456-4494

body, help improve gastrointestinal system, help eyesight and provide body with iron, which gives energy. These vitamins and nutrients can help body in a lot of different ways.

LIME -(Citrus aurantifolia) juice has been shown to have both medicinal and cosmetic values. The juice contains a high quantity of citric acid giving them their characteristic sharp (tart) flavor. Citrus fruits are notable for their fragrance, partly due to flavonoids and limonoids contained in the rind, and most are juice-laden. (Colker C.M. 2012). Limes are good source of magnesium and potassium and help to improve digestion, lower blood presser and reduce inflammation and helps with weight loss. In cooking lime is valued both for acidity of its juice and the floral aroma of its zest.

#### II. MATERIALS AND METHODS

The ingredients and chemicals used for this work were purchased from the a local market at Gaughat, Prayagraj, UP.

#### RAW MATERIAL -

Sugarcane juice

Spinach juice

Lime juice

CHEMICAL -

Sodium Benzoate

**EQUIPMENTS**-

Weighing balance

Grinding machine

**MISCELLANEOUS -**

Measuring cyclinder, beaker, strainer

PLAN OF WORK -

#### TREATMEANT COMINATION

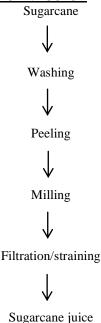
	Sugarcane	juice	Spinach juice (SJ)	Lime juice (LJ)
	(SC)			
Τσ	100		00	00
T1	70		25	05
T2	60		30	10
T3	50		35	15

#### Plan of layout -

Number of replication - 5


Number of treatment – 4

#### METHOD OF PREPARATION OF SUGARCANE JUICE

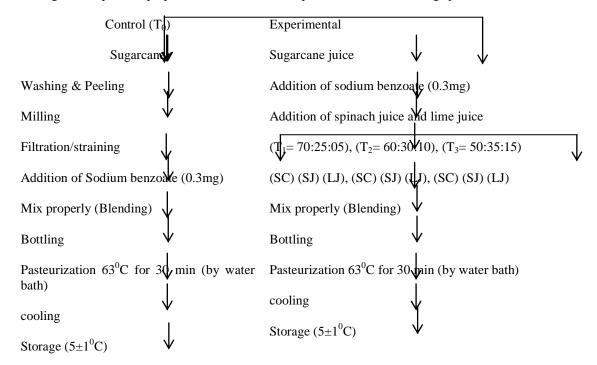


Volume 7, Issue 4 July-Aug 2022, pp: 927-933 www.ijprajournal.com ISSN: 2456-4494

#### METHOD OF PREPARATION OF SPINACH JUICE



Flow diagram adopted for preparation of control and experimental health beverage juice.





Volume 7, Issue 4 July-Aug 2022, pp: 927-933 www.ijprajournal.com ISSN: 2456-4494

Parameter	Τo	T1	<b>T2</b>	T3
1.Physico-chemical			•	
analysis				
Carbohydrate%	13.11	10.06	9.38	9.20
Protein%	0.16	0.87	1.03	1.2
Fat%	0.40	0.39	0.36	0.37
Fiber%	0.56	1.02	1.28	1.47
Ash%	0.23 14.46	0.52 12.86	0.59 12.65	0.61
Total solid%				12.85
Moisture%	85.54	87.14	87.36	87.15
TSS%	18.5	19.0	19.5	20.0
Iron%	1.12	1.49	1.60	1.55
Acidity%	0.95	0.33	0.28	0.28
pН	5.0	4.8	4.7	4.58
Ascorbic acid%	6.73	13.16	15.34	17.53
2. Organoleptic score				
Colour& Appearance	8.20	6.60	6.40	5.80
Consistency	4.80	5.80	7.40	4.80
Flavor	7.80	8.20	8.20	5.80
Overall acceptability	6.93	6.87	7.33	5.47
3. Microbiological			•	
analysis				
SPC(x10 <sup>-3</sup> cfu/ ml)	6.80	13.40	14.60	8.28
Coliform	Nil	Nil	Nil	Nil
4. Cost of product		•	•	<u>.</u>
Health Beverage	100	92.5	89	85.5

#### III. RESULT AND DISSCUSSION

**Carbohydrate** - The highest mean of Carbohydrate percentage was recorded in the health beverage prepared from Sugarcane juice blended with Spinach and Lime juice in  $T\sigma$  (13.11) followed by ,T1(10.06) ,T2 (9.38) and T3(9.20). It is therefore concluded that there was significant difference between the all treatments which may be ascribed to addition of different level of treatments.

**Protein -** The highest mean of protein percentage was recorded in the health beverage prepared from Sugarcane juice blended with Spinach and Lime juice in T3 (1.20) followed by T2 (1.03), T1 (0.87) ,  $T\sigma$  (0.16). It is therefore concluded that there was significant difference between the all treatments which may be ascribed to addition of different level of health beverage.

**Fat** - The highest mean of fat percentage was recorded in the health beverage prepared from Sugarcane juice blended with Spinach and Lime juice in  $T\sigma(0.40)$  followed by, T1 (0.39) ,T3(0.37) and  $T_2(0.36)$ . It is therefore concluded that there was non-significant difference between the all treatments which may be ascribed to addition of

different level of treatments.

**Fiber -** The highest mean of Fiber percentage was recorded in the health beverage prepared from Sugarcane juice blended with Spinach and Lime juice in T3 (1.47) followed by ,T2 (1.276) ,T1 (1.02) and  $T\sigma(0.56)$ . It is therefore concluded that there was significant difference between the all treatments which may be ascribed to addition of different level of treatments.

**Ash** - The highest mean of Ash percentage was recorded in the health beverage prepared from Sugarcane juice blended with Spinach and Lime juice in T3 (0.61) followed by ,T2 (0.59) ,T1 (0.52) and T $\sigma$  (0.23). It is therefore concluded that there was a non- significant difference between the T2 -T3 and all treatments was significant which may be ascribed to addition of different level of treatments.

**Total solids** - The highest mean of Total solids percentage was recorded in the health beverage prepared from Sugarcane juice blended with Spinach and Lime juice in  $T\sigma$  (14.46) followed by ,T1(12.86) ,T3 (12.85) and T2(12.636). It is therefore concluded that there was non-significant



Volume 7, Issue 4 July-Aug 2022, pp: 927-933 www.ijprajournal.com ISSN: 2456-4494

difference between the T1-T3 and all treatments was significant which may be ascribed to by the different level of health beverage.

**Moisture** -The highest mean of Moisture percentage was recorded in the health beverage prepared from Sugarcane juice blended with Spinach and Lime juice in T2 (87.364) followed by ,T3 (87.15) ,T1 (87.14) and  $T\sigma$  (85.54). It is therefore concluded that there was non-significant difference between the T1-T3 and all treatments was significant which may be ascribed to addition of different level of treatments.

**TSS** - The highest mean of TSS percentage was recorded in the health beverage prepared from Sugarcane juice blended with Spinach and Lime juice in T3 (20.0) followed by T2 (19.5), T1 (19.0), T $\sigma$ (18.5). It is therefore concluded that there was significant difference between the all treatments which may be ascribed by different level of health beverage.

**Iron -** The highest mean of Moisture percentage was recorded in the health beverage prepared from Sugarcane juice blended with Spinach and Lime juice in  $T_2$  (1.60) followed by  $T_3$  (1.55),  $T_1$  (1.49) and  $T\sigma$  (1.12). It is therefore concluded that there was non- significant difference between the  $T_1$ - $T_3$ ,  $T_2$ - $T_3$  and all treatments was significant which may be ascribed to addition of different level of treatments.

**Acidity -** The highest mean of TSS percentage was recorded in the health beverage prepared from Sugarcane juice blended with Spinach and Lime juice in  $T\sigma$  (0.95) followed by T1 (0.33), T2 (0.28), T3 (0.28). It is therefore concluded that there was non-significant difference between the  $T_1$ - $T_2$ ,  $T_1$ - $T_3$ ,  $T_2$ - $T_3$  and all treatments was significant which may be ascribed to addition of different level of treatments.

**Ph** - The highest mean of pH was recorded in the health beverage prepared from Sugarcane juice blended with Spinach and Lime juice in  $T\sigma(5.0)$  followed by, T1 (4.8), T2 (4.7) and  $T_3$  (4.58). It is therefore concluded that there was significant difference between the all treatments which may be ascribed to addition of different level of treatments. **Ascorbic Acid** - The highest mean of Ascorbic Acid percentage was recorded in the health beverage prepared from Sugarcane juice blended with Spinach and Lime juice in T3 (17.53) followed by T2(15.34), T1 (13.16),  $T\sigma(6.73)$ . It is therefore concluded that there was significant difference between the all treatments which may be

ascribed by different level of health beverage.

#### Organoleptic parameter

**Colour& Appearance** – The highest mean of Colour& Appearance score was recorded in the health beverage prepared from Sugarcane juice blended with Spinach and Lime juice in  $T_{\sigma}$  (8.20) followed by  $T_1(6.60)$ ,  $T_2$  (6.40) and  $T_{\sigma}(5.80)$ . It is therefore concluded that there was non-significant difference between the  $T_1$ - $T_2$ ,  $T_1$ - $T_3$ ,  $T_2$ - $T_3$  and all treatments was significant which may be ascribed by different level of health beverage.

**Consistency** - The highest mean of Consistency score was recorded in the health beverage prepared from Sugarcane juice blended with Spinach and Lime juice in  $T_2$  (7.40) followed by  $T_1$  (5.80),  $T_3$  (4.80) and  $T_{\sigma}$  (4.80). It is therefore concluded that there was non-significant difference between the  $T_{\sigma}$ - $T_1$ ,  $T_{\sigma}$ - $T_3$ ,  $T_1$ - $T_3$  and all treatments was significant which may be ascribed by different level of health beverage.

**Flavor** - The highest mean of Flavor score was recorded in the health beverage prepared from Sugarcane juice blended with Spinach and Lime juice in  $T_2$  (8.20) followed by  $T_1$  (8.20),  $T_{\sigma}$ (7.80) and  $T_3$  (5.80). It is therefore concluded that there was non-significant difference between the  $T_{\sigma}$ - $T_1$ ,  $T_{\sigma}$ - $T_2$ ,  $T_1$ - $T_2$  and all treatments was significant which may be ascribed by different level of health beverage.

**Overall acceptability** - The highest mean of Overall acceptability score was recorded in the health beverage prepared from Sugarcane juice blended with Spinach and Lime juice in  $T_2$  (7.33) followed by  $T_{\sigma}$  (6.93),  $T_1$  (6.87) and  $T_3$  (5.47). It is therefore concluded that there was non-significant difference between the  $T_{\sigma}$ - $T_1$ ,  $T_{\sigma}$ - $T_2$ ,  $T_1$ - $T_2$  and all treatments was significant which may be ascribed by different level of health beverage.

#### Microbiological parameters

**SPC** - The highest mean of SPC was recorded in the health beverage prepared from Sugarcane juice blended with Spinach and Lime juice in T3 (15.00) followed by T2 (14.60), T1 (13.40),  $T\sigma$  (6.80). It is therefore concluded that there was non-significant difference between the  $T_1$ - $T_2$ ,  $T_1$ - $T_3$ ,  $T_2$ - $T_3$  and all treatments was significant which may be ascribed by different level of health beverage.

**Coliform** - The coliform count in control and experimental sample were found to be absent.

#### **REFERENCES** –

[1]. **A.O.A.C.** (1975) Official Methods of Analysis, 12<sup>th</sup> Edition Association of Official Analytical Chemists, In Washington DC



- A.O.A.C. (1990) Official Methods of Analysis, 15th Edition Association of Official Analytical Chemists, Inc. USA
- Robinson, [3]. Bucheli, C.S., (1994). Contribution of enzymic browning to color in sugarcane juice, Journal of Agricultural and Food Chemistry, 42(2): 257- 26.
- Bhat R., [4]. Kamaruddin S.N., Tez M.L., Karim A.A. (2011)Sonication improves kastrui lime juice quality UltrasonicsSonochemistryVol (18) Issue-6.
- Colker, C.M., Kalman, D.S. (1999). Effect [5]. of Citrus aurantifolia extract, caffeine and St John's work on body fat loss, lipid levels and mood states in overweight healthy adults. Current Therapeutic Res., 60:145-153.
- Chauhan P.O., Singh D., Tyagi M.S., [6]. Balyan K.D. (2002) Preservation of Sugarcane juice International Journal of Food Properities, Vol. 5- Issue 1.
- Chang, H., Wu, M.H., Chen, L.T., Huang, [7]. K.D., Jwo, S.C., Lo, J.Y. (2010). Dyesensitized solar cell using natural dyes extracted from spinach and ipomoea, Journal of Alloys and Compounds 465 (2),606-610.
- Cruz-Valenzuela, M.R., Tapia-Rodríguez, M.R., Vazquez-Armenta, F.J., Silva-Espinoza, B.A. and Ayala-Zavala, J.F. (2016).Lime (Citrus aurantifolia) Oils.In Victor, R.P. (Ed). Essential Oils in Food Preservation, Flavor and Safety, p. 531–537.
- Dande, K.G., Gaikwad S.M., Patil, B., [9]. Misbahshirin S. (2016). "Production and sensory evaluation of spinach beverage, International Journal of Multidisciplinary Research and Development, Vol. 3, Issue 4 pp277-278.
- [10]. Ezeigbo, O.R., Ekaiko, M.U., Agomo, N.G., Ojukwu, K., Nnadozie, A.I.(2015). Antimicrobial Effect of Lime Treatment on the Shelf-Life of Zobo Drink, British Microbiology Research Journal, 6(3), 147-153.
- [11]. Food and Agriculture Organization of the United Nations. Retrieved 2010
- [12]. Fleige L., Bhoite R., Marwaha A., Glahn R. (2018) Development of a Fortified Juice Beverage: Assessment of Iron Bioavailability Using an Established Caco-2 Cell BioassayJournal of Nutritional Health & Food Science
- [13]. Gitanjali M., Khatibzadeh S., Shi P., Lim S., Kathryn G., Rebecca E., Ezzati M., Mozaffarian D., Müller M. (2015) "Global,

- Regional, and National Consumption of Sugar-Sweetened Beverages, Fruit Juices, and Milk: A Systematic Assessment of Beverage Intake in 187 Countries".
- [14]. Gill S.G., Kaushal K., Kaur M., Jyoti S., Singh G. (2020)Standardization of Recipe for RTS of Kagzi lime fruit blended with Aloe vera gel and Rose juiceJournal of Pharmacognosy and Photochemistry 9(3), 1739-1742.
- [15]. **Han.** W.Y., Watson. A.M. (1992). Production of microbial leaven from sucrose, sugarcane juice and beet molasses, Journal of industrial microbiology 9(3-4),257-260.http://simplyselfsufficiency.com/Sugar-Cane-Wine.
- [16]. Jain, A.W. &Khurdiya(2004). Vitamin C enrichment of fruit juice based ready-toserve beverages through blending of Indian gooseberry (EmblicaofficinalisGaertn.) Juice plant foods for human nutrition, 59 (2): 63-6.
- [17]. JohnV., Weitlich M., Smothers J., Smalley H., Shearon C., Sprouse J., Stange E., Sparks H., Jones C.K., Trinetta V. (2017) Effects of different levels of acidity of lemon juice on E. coli present on fresh spinachAnimal Sciences and Industry Undergraduate Research Symposium.
- [18]. Kadam S.U., Ghosh B.S., Suprasanna Devasagavam P.S.. A.P.T. Antioxidant activity in sugarcane juice and its protective role against radiation included DNA damage Journal of Food Chemistry 106 (3), 1154-1160.
- [19]. **Kieling** D.D. &Prudencio H.S. (2017) Antioxidants Properties, Physicochemical, and Sensory Quality Attributes of a New Soy-Based Beverage with Lemongrass and Limejuice Journal of Culinary Science & Technology 2 (17) ,103-117.
- [20]. Laksameethanasana L., Somla N., Janprem S., **Phochuen** N. (2012)Clarification of sugarcane juice for syrup production Procedia Engineering 32, 141-147.
- [21]. Landge S.N. and Gaikwad S.M. (2013). "Studied on preparation on preparation and sensory evaluation of whey beverage", International Journal of Food, Agriculture and Veterinary Sciences, Vo. 3, Issue 3,27-
- [22]. Lazim F.N., Adan H.N., Nordin

# UPRA Journal

### **International Journal of Pharmaceutical Research and Applications**

Volume 7, Issue 4 July-Aug 2022, pp: 927-933 www.ijprajournal.com ISSN: 2456-4494

- (2021)The Production of Enzyme Bio-Cleaner Using Lemon, Lime and Pineapple through Fermentation
  ProcessMultidisciplinary Applied Research and Innovation (2), 2773-4773.
- [23]. Mao C.L., Xu Q.Y., Que F. (2007) Maintaining the quality of sugarcane juice with blanching and ascorbic acid Journal of Food Chemistry 104 (2), 740-745.
- [24]. Mandle V. S., Salunke S. D., Gaikwad, S. M., Dande K. G. and Patil M. M. (2013). "Study of Nutritional Value of Some Unique Leafy Vegetables.
- [25]. Manzoor F.M., Ahmed Z., Ahmed N., Adil M.R. (2020) Novel processing techniques and spinach juice: Quality and safety improvements Journal of Food Science 85 (4), 1018-102.
- [26]. Mardiah S.S., Andreyna G., Rismawan W. (2021)Effect Consumption of Red Spinach Juice on Hemoglobin on Pregnant Woman Journal of Drug and TherapeuticeVol (11) Issue 1, 234-239.
- [27]. Okwori, E., Onu, R.O. Adamu, M., Chindo, H., Dikko, H., Odunze, I.l, Baidu, A.L., Natala, C. and Eze, P. (2017). Production and shelf life determination offruit/vegetable juices using watermelon, cucumber, pineapple and carrot. African Journal of Food Science and Technology, 8(3), 34–039.
- [28]. Olaniran, A.F., Afolabi, R.O, Abu, H.E, Owolabi, A., Iranloye, Y.M., Okolie, C.E. Akpor, O.B. (2020) Lime potential as bio preservative as alternative to chemical preservatives in pineapple, orange and watermelon juice blend Journal of Food Research 4(6):1878-1884
- [29]. Penniston L.K., Nakada Y.S., Holmes P.R., Assimos G.D. (2008) Quantitative assessment of citric acid in lemon juice, lime juice, and commercially-available fruit juice products Journal of Endourology 22 (3) 567-570.
- [30]. Panigrahi C., Mishra N.H., De S. (2020)Effect of ozonation parameters on nutritional and microbiological quality of sugarcane juice Journal of Food Process Engneering 43 (11) e13542.
- [31]. Ramiyan B., Kour J., Nayik A.G., Anand N., Alam S.M. (2020)Spinach (spinaciaoleraceaL.) Antioxidants in vegetables and nuts- properties and health benefits 159-173.

- [32]. Singh R. & Kumar D. (2019) Qualitative attributes of mixed juice using carrot, spinach and beetroot. Journal of Food Science ResearchVol (10) 176-180.
- [33]. **Syamila M., Gedi A.M., Briars R., Ayed C., Gray A.D., (2019)**Effect of temperature, oxygen and light on the degradation of β-carotene, lutein and α-tocopherol in spraydried spinach juice powder during storage Journal of Food Chemistry 284, 188-197.
- [34]. Saengrungnapaphan K., Thanuttamavong M., Tongchitpakdee S. (2019) Potential of forward osmosis on concentrated lime juice Journal of Food Science and Technology 106, 52-58.
- [35]. Scarton M., Crepaldi R.J., Mariz de Avelar H.M., Clerici M.S., Steel J.C. (2020) Lime juice and enzymes in clean label pan bread: baking quality and preservative effectJournal of Food Science and Technology 145, 603-612
- [36]. Ward A. R. (2011) "A Brief History of Fruit and Vegetable Juice Regulation in the United States" Works.bepress.com. Retrieved 2015-12-27.
- [37]. **Xiao Z., Liao X., Guo S., (2017)** Analysis of sugarcane juice quality indexes Journal of Food Quality 2017, 345-355.